INFORMATION FOR MIDDLEMORE CLINICAL TRIALS VISITORS AND CONTRACTORS

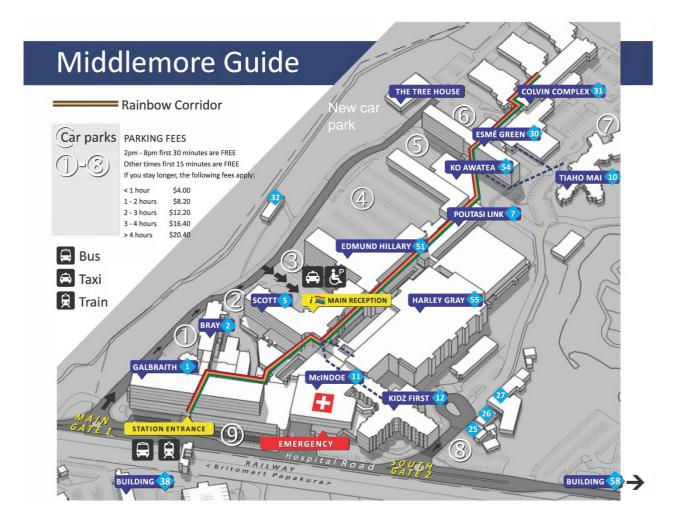


Middlemore Clinical Trials Location

Middlemore Clinical Trials is located in the *Esme Green* building (Support Building 30). This is a 4 storey building towards the back of Middlemore Hospital, next to the KoAwatea building. Please refer to the site map **below.**

General Directions

- Enter Middlemore Hospital campus via Gate 1 (northern end of road).
- Drive towards the back of the hospital.
- Esme Green is a 4 storey building and Ko Awatea is the yellow building next to it.
- There are 4 reserved parking spaces at the end of the Esme Green Building, and 3 reserved parking spaces in the covered 'carport' area.
- All access, including wheelchair & mobility, to Esme Green Building is via Ko Awatea Building, main entrance.



Contact Person:

Contact Number:


November 2018

Entering Middlemore Hospital - Main Gate 1



To enter, press the button on the ticket machine to obtain your parking ticket. The arms will automatically lift once the ticket has been collected.

Getting to where we are located



Continue driving straight ahead from the entrance, keeping the hospital and main car park on your right until you see the Esme Green building (labelled in the picture).

Parking Spaces at the end of Esme Green building.



Middlemore Clinical Trials provides 7 reserved parking spaces. Our car parks are the 4 at the end of the building and the first 3 in the covered carport area.



The parking spaces are marked as per photo

November 2018 2

Access to Middlemore Clinical Trials from Car Park



To access Middlemore Clinical Trials, walk toward the main hospital and turn left directly after the yellow building into the main entrance of Ko Awatea building.



Go through the double doors and go up the single set of stairs to the left by the lift

If unable to take the single set of stairs, take the lift to UG (Upper Ground).




On this level go through the doors on the left and up the ramp.



Go through the next set of double doors and enter the Main Ko Awatea building.

Take the turn on the left and go straight ahead. Middlemore Clinical Trials is approximately 10 metres on your right (past the vending and parking machines).



November 2018 3



The waiting room is the $3^{\rm rd}$ door on the right.

November 2018 4